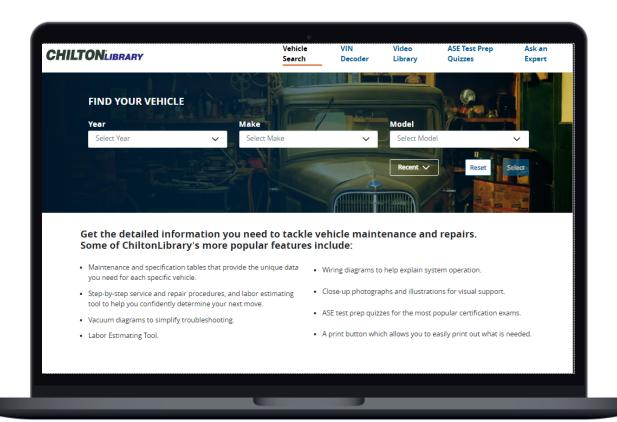
**ChiltonLibrary** 

Gale's *ChiltonLibrary* provides a wide variety of users with access to vehicle maintenance and repair information including step by step service and repair manuals, wiring diagrams, images, and a video library. *ChiltonLibrary* also supports automotive students with ASE test prep questions.





#### **FIND YOUR VEHICLE**

Enter your vehicle information to find results tailored to your make and model.



#### VIDEO LIBRARY

Video Clips on a range of topics including safety, diagnostics, parts, repairs, and replacements.



#### **DETAILED CONTENT**

Explore content utilizing an organized and scaffolded table of contents.



#### **ASE TEST PREP**

Several ASE test titles have practice test questions with immediate results in both written and graphical formats.

**TURN THE PAGE** to learn more about *ChiltonLibrary* and explore best practices to enhance research.



# **ChiltonLibrary**

#### **FIND YOUR VEHICLE**

#### Vehicle Search

- Upon entry, you will automatically be taken to the Vehicle Search. If you are on another page and would like to go back, you can select the Vehicle Search button in the top right corner.
- Enter your year, make, and model to pull content developed for your vehicle specifically.
- You can opt to go back to a previously enter vehicle by selecting Recent Vehicles.

#### VIN Decoder

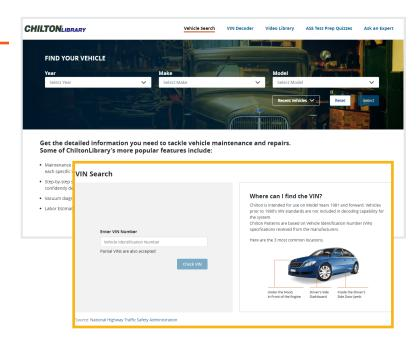
- If you have the VIN for your vehicle of interest, you can enter it in to ChiltonLibrary as opposed to using the Vehicle Search.
- Select the VIN Decoder button in the top right corner.
- Enter your VIN (you can also enter a partial VIN), and select Check VIN.
- If your VIN is valid you will be able to view content related to that vehicle.

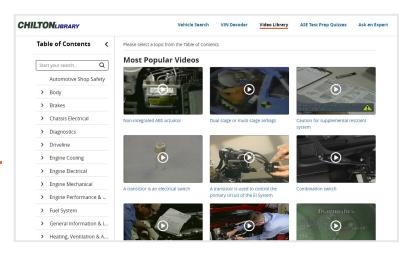
#### VIDEO LIBRARY

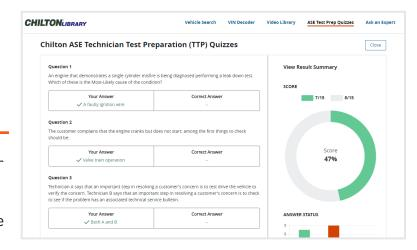
- Select Video Library in the top right corner to be launched to our video content.
- You will first see our most popular videos.
- Utilize the table of contents on the left hand side to narrow down to the exact content you need.
- Videos are not linked to the vehicle you previously entered, meaning you will see all available videos.

#### **ASE TEST PREP**

- Select ASE Test Prep Quizzes in the top right corner to be launched to the practice questions.
- Upon completion of the quiz you will get a results page indicating the correct answers. Close this page to get back to the rest of the practice quizzes.









# **ChiltonLibrary**

#### REPAIR

- After entering a vehicle select Repair under the Your Current Vehicle section.
- Utilize the Table of Contents to narrow your results to specific topics like body repair or heating and ventilation.
- Different entries may have diagrams or images to help you in your efforts.
- Once in an entry select the Listen tool to have the information read to you, this is a best practice if you will be actively working on your vehicle while utilizing the content.
- Utilize the bread crumb trail at the top of the page to navigate back in your selection workflow.

## 

#### **MAINTENANCE**

- Select Maintenance under the Your Current Vehicle section to view information about scheduled maintenance intervals.
- Enter additional information including the submodel, liters, fuel type, and number of cylinders of your vehicle to get more precise results.
- Navigate to the Full Chart List to see information for all submodels.

### LABOR ESTIMATING

- Select Labor Estimating to view expected labor costs and hours for your vehicle's problem.
- Utilize the Table of Contents to narrow to the issue you need repaired.
- Toggle between a Regular or Severe category to ensure accuracy in estimation.

### **BULLETINS AND RECALLS**

- Utilize Bulletins/Recalls to search and filter through all bulletins for your selected vehicle.
- Run a Keyword Search to find content related to a topic or part.
- The Advanced Filters are helpful to work step by step to find a piece of content.
- If available, enter the TSB number to search.

